Ward's Business

Directory

Looking to reach professionals at large private or public companies? With a list from Ward's Business Directory you can!


Gale's Ward's Business Directory lists approximately 114,000 U.S. companies of which 90% are private. An additional 15,000 companies from Canada and Mexico are also included and selectable. Reach the professionals looking to learn more about new products, seminars and services that will help their company grow.


- Great for marketing products and services to professionals with job functions such as:
 - Chief Executive Officer
 - Chief Financial Officer
 - President

'ard's Business Director

- Head of Marketing/Sales
- Human Resources
- And Many More!

Ward's Business Directory is updated regularly. Contact a DM2 Account Executive for up-to-the-minute counts.





Size of List: 393,693

Base Price: \$85/M

Selections (Additional Cost/M)

Coographia Analysia

Geographic Analysis:	
State/Province/SCF	\$10/M
5-digit ZIP Code	\$10/M
Business Type (SIC/NAICS)	\$15/M
Canadian Names	\$10/M
Company Designation	\$10/M
Employee Size	\$10/M
Job Function	\$15/M
One Per Location	\$10/M
Operating Revenue	\$10/M
Sales Volume	\$10/M
Telephone Numbers	\$30/M
Total Assets	\$10/M

Multi-Channel Pricing

Mailing/Telemarketing:\$190/M

SEE ALSO:

DecisionMaker® Career Woman Marketplace Database

DecisionMaker® Finance Marketplace Database

DecisionMaker® Management Marketplace Database

DecisionMaker® Professionals at Home Marketplace Database **Executives - Financial Decision Makers**

Executives - Financial Service Firms

Executives - Leading Private Companies

Minimum Order: 5,000 Names 1 year unlimited usage available Prices subject to change without notice Call for any additional costs, conditions and terms.





GEOGRAPHIC ANALYSIS			
State	ZIP Code		Individuals
ME	039-049		1,263
NH	030-038		2,347
VT	050-059		1,062
MA	010-027		12,958
RI CT	028-029		1,692
New England	060-069	6.6%	6,666 25,988
	100 110	0.0 /0	
NY NJ	100-149 070-089		22,178 12,557
PA	150-196		20,550
Middle Atlantic	100 100	14.0%	55,285
OH	430-458		20,876
IN	460-479		13,113
ΪĹ	600-629		27,325
MI	480-499		14,720
WI	530-549		11,813
East North Cent	ral	22.3%	87,847
MN	550-567		9,512
IA	500-528		3,388
MO	630-658		7,509
ND	580-588		644
SD	570-577		713
NE KS	680-693 660-679		1,676 3,420
West North Cen		6.8%	26,862
DE	197-199		711
MD	206-219		5,901
DC	200-205		1,000
VA	220-246		7,631
WV	247-268		1,203
NC	270-289		8,245
SC GA	290-299 300-319		3,217
FL	320-319		8,125 14,536
South Atlantic	320 343	12.8%	50,569
KY	400-427		4,029
TN	370-385		6,081
AL	350-369		5,320
MS	386-397		1,802
East South Cent	ral	4.4%	17,232
AR	716-729		2,162
LA	700-714		3,309
OK TX	730-749 750-799		4,074
West South Cen		7.2%	18,901 28,446
MT		7.270	<u> </u>
ID	590-599 832-838		651 1,473
WY	820-831		334
CO	800-816		5,954
NM	870-884		876
AZ	850-865		4,714
UT	840-847		3,008
NV Mountain	889-898	4.7%	1,345
	005 000	4./ 70	18,355
AK WA	995-999 980-994		351 7,860
OR	970-979		5,489
CA	900-961		45,816
ĤI	967-968		734
Pacific		15.3%	60,250
United States		94.2%	370,834
U.S. Territories Canada		0.0% 3.3%	99 12 01 1
Mexico		3.3% 2.5%	12,911 9,792
Other Internation	onal	0.0%	56
APO/FPO		_	_
Unknown		0.0%	1
Total		100.0	393,693

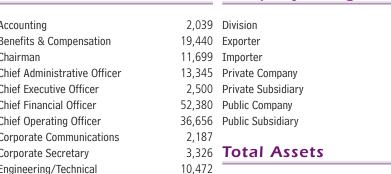
Ward's Business

Directory

SIC Business Type







Under \$1 Million	28
\$1 Million-\$9 Million	894
\$10 Million-\$49 Million	2,262
\$50 Million-\$249 Million	5,782
\$250 Million-\$1 Billion	6,540
Over \$1 Billion	8,303

advertising

8,446

116,534

50,722

266,457

50,914

51,650

1,678

20,052 Operating Revenue

987
13,545
15,423
12,108
5,972
3,917

ore business type		Job i direction	
13 Oil & Gas Extraction	2,551	Accounting	2,039
15 General Building Contractors	3,497	Benefits & Compensation	19,440
16 Heavy Construction (Except Buildings) 1,519	Chairman	11,699
17 Special Trade Contractors	2,300	Chief Administrative Officer	13,345
20 Food & Kindred Products	20,698	Chief Executive Officer	2,500
22 Textile Mill Products	3,433	Chief Financial Officer 52	
23 Apparel & Other Textile Products	6,953	Chief Operating Officer	36,656
24 Lumber & Wood Products	6,330	Corporate Communications	2,187
25 Furniture & Fixtures	5,792	Corporate Secretary	3,326
26 Paper & Allied Products	7,730	Engineering/Technical 10,472	
27 Printing & Publishing	30,659		
28 Chemicals & Allied Products	19,132		
29 Petroleum & Coal Products	2,658		
30 Rubber & Miscellaneous Plastic		Human Resources	19,735
Products	23,112	Information Systems (MIS/EDP)	11,790
32 Stone, Clay & Glass Products	6,896	Investor Relations/Analyst Contact	427
33 Primary Metal Industries	11,219	Manufacturing/Operations	15,111
34 Fabricated Metal Products	34,688	Marketing	20,052
35 Industrial Machinery & Equipment	75,615	Personnel Director	14,459
36 Electronic & Other Electrical		President	78,621
Equipment	43,188	Purchasing	1,042
37 Transportation Equipment	11,537	Research & Development	2,402
38 Instruments & Related Products	27,238		
39 Miscellaneous Manufacturing		Shareholder Relations	427
Industry	13,572	Strategic Planning	3,346
42 Trucking & Warehousing	6,612	Treasurer	13,343
47 Transportation Services	1,119	Vice Chairman 987	
48 Communications	4,426		
49 Electric, Gas & Sanitary Services	4,849	Employee Size	
50 Wholesale Trade - Durable Goods	14,223		
51 Wholesale Trade - Non-Durable		Less than 20 46,177	
Goods	7,695	20-49	60,933
54 Food Stores	1,864		
55 Auto Dealers & Service Stations	4,543	100-249 61,052	
57 Furniture & Home Furnishings	1,775	250-499 25,817	
58 Eating & Drinking Places	2,003	500-999 14,342	
59 Miscellaneous Retail	3,775	More than 1,000 28,794	
60 Depositary Institutions	11,531	20,731	
61 Non-Depositary Institutions	2,065	Annual Sales	
62 Security & Commodity Brokers	4,222		
63 Insurance Carriers	4,222	Under \$1 Million	21,720
65 Real Estate	3,266	\$1 Million-\$9 Million	148,501
67 Holding & Other Investment	19,362		
70 Hotels & Other Lodging	1,369	\$50 Million-\$249 Million 46,279	
73 Business Services	48,676	\$250 Million-\$1 Billion 16,262	
76 Miscellaneous Repair Services	6,579	Over \$1 Billion 14,188	
78 Motion Pictures	2,091	•	,
80 Health Services	2,454		
87 Engineering & Management			
Services	16,498		

	Under \$1 Million	21,720
)	\$1 Million-\$9 Million	148,501
	\$10 Million-\$49 Million	122,187
)	\$50 Million-\$249 Million	46,279
)	\$250 Million-\$1 Billion	16,262
)	Over \$1 Billion	14,188